

#### MONTHLY PRESSING REPORT Mar-2021

#### Dear All Cotton Friends,

Gujcot has collected pressing figures from all ginners and compiled data to serve whole trade. In this mission we get valuable support from many of our trade personalities. We Gujcot team is very thankful to all helping hands, who worked directly or indirectly, with their valuable support, we are able to put real time pressing figures. We thank all Gujarat Ginners for their cooperating with Gujcot team to share their pressing figures. We hope the whole Textile value Chain will be benefitted by these data and will help us in future to achieve our goal to serve our cotton trade.

#### **Report Sponsors:**

Click on Sponsor's Logo to visit Sponsor's Website





**Jaydeep Cotton Fibres Pvt. Ltd.** 

Creating quality is our business...



Axita Cotton Limited



#### MONTHLY PRESSING REPORT Mar-2021

### **Summary**

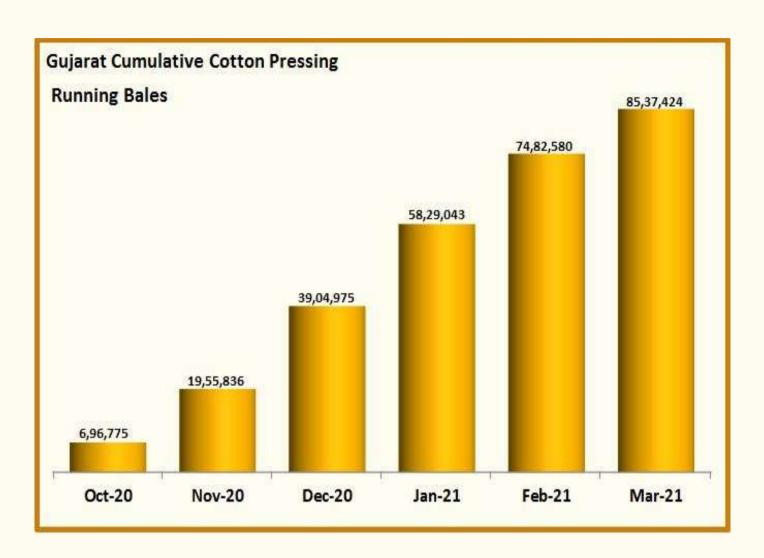
- During the month of March Gujarat has pressed 10,54,844 Bales (S-6 9,86,258 Bales, V-797 68,586 Bales), which is equivalent to total 10,05,204 Bales of 170 Kgs. (Shankar 9,39,846 Bales, V-797 65,358 Bales).
- Cumulative Pressing in running bales till 31st March is 84,36,738 Running Bales of Shankar 6 and 1,00,686 Running bales of V-797, Total Pressing 85,37,424 Bales. So, the statistical bales of 170 Kg. is 80,39,715 Bales of Shankar 6 and 95,948 Bales of V-797.
- Average pressing per day was 34,027 Running Bales and 32,426 Bales 170 Kg. for 31 days.
- During the month of March Total active ginning factories were 496 (Saurashtra 335, North Gujarat 128, Main Line 22 and Kutch 11).

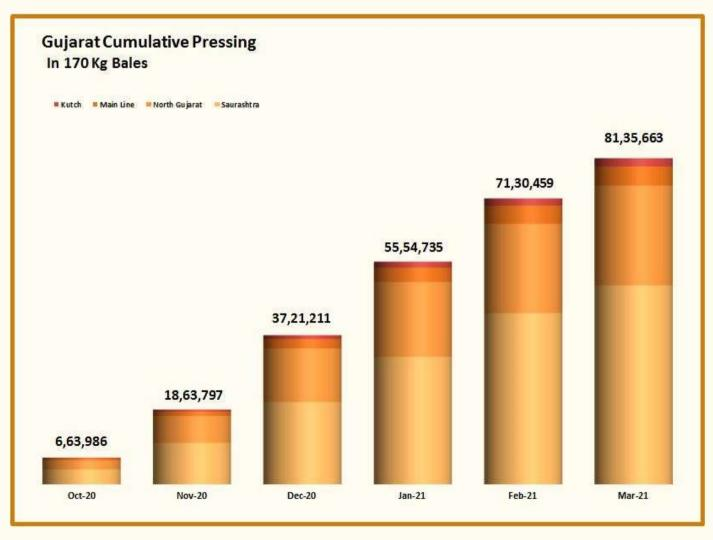


Gujcot Trade Association									
Gujarat Pressing Summary 31-Mar-2021									
2020-21	CUMULATIVE PRESSING (IN 170 Kgs)								
	Mar-20 Feb-21 Mar-21 M/M Change (In Bales) Y/Y Change (In 8) (In %)								
Shankar 6									
Saurashtra	40,06,592	42,69,904	49,60,542	6,90,638	9,53,950	23.81%			
North Gujarat	21,62,031	21,99,366	23,94,782	1,95,416	2,32,751	10.77%			
Main Line	5,27,076	4,48,311	4,74,091	25,780	-52,984	-10.05%			
Kutch	2,23,212	1,82,288	2,10,300	28,012	-12,912	-5.78%			
Total	69,18,910	70,99,869	80,39,715	9,39,846	11,20,805	16.20%			
V-797	2,073	30,589	95,948	65,358	93,875	4,529.24%			
Total	69,20,983	71,30,459	81,35,663	10,05,204	12,14,680	17.55%			

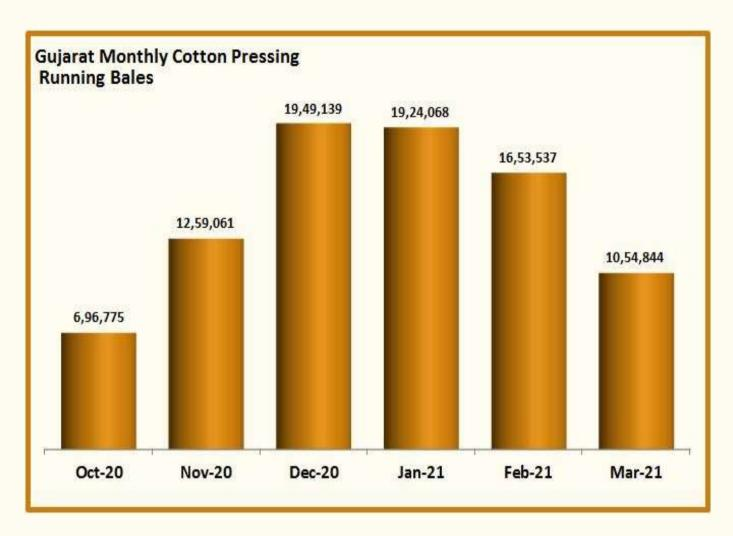
Pressing in Running Bales								
-	As On 31-N	Mar-2021 (Cu	ımulative)	During Mar 2021 (Monthly)				
Zone	Shankar-6	V 797	Total	Shankar-6	V 797	Total		
Saurashtra	52,05,507	4,200	52,09,707	7,24,744	1,900	7,26,644		
North Gujarat	25,13,043	94,786	26,07,829	2,05,066	64,986	2,70,052		
Main Line	4,97,503		4,97,503	27,053		27,053		
Kutch	2,20,685	1,700	2,22,385	29,395	1,700	31,095		
Total	84,36,738	84,36,738 1,00,686 85,37,424 9,86,258 68,586 10,54,84						

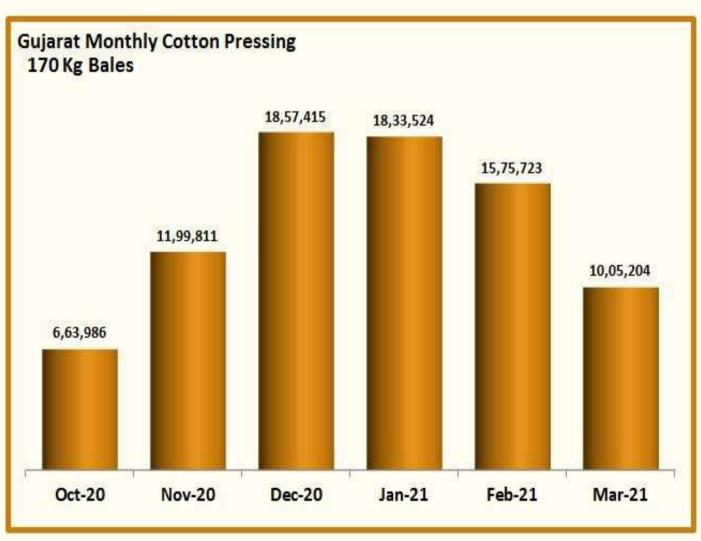




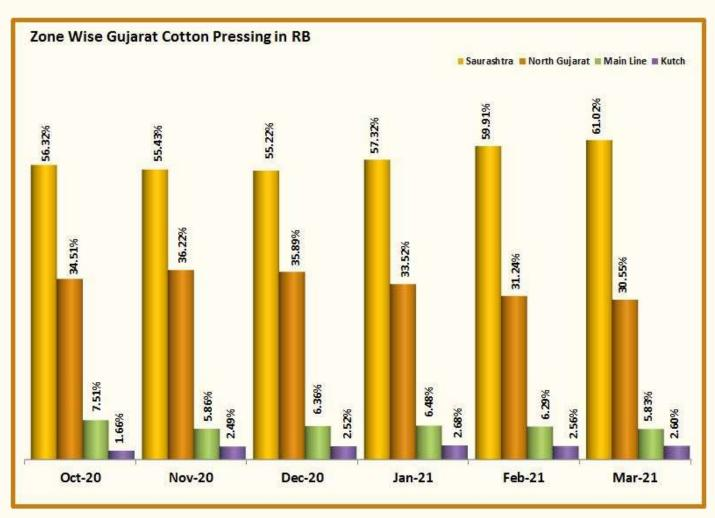


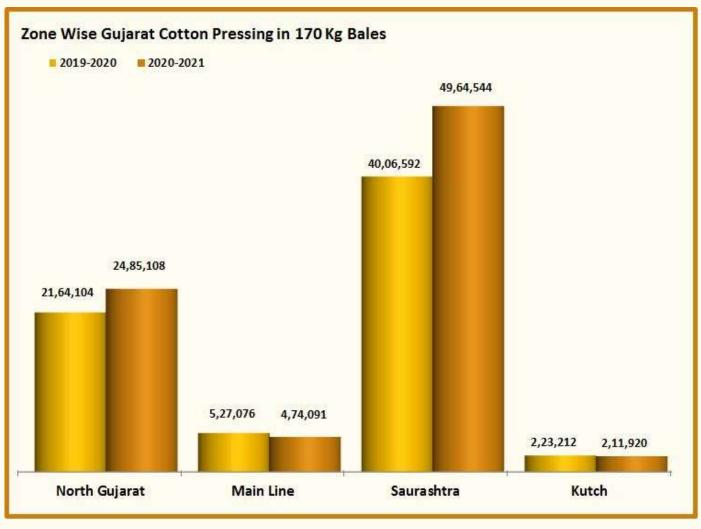
















Saurashtra							
Station	Mar-20	Feb-21	Mar-21	MoM Change	YoY Change	Fact. In Operation	
Amreli	2,22,331	2,62,561	3,03,808	41,247	81,477	21	
Babra	2,45,100	2,53,900	2,99,000	45,100	53,900	21	
Botad	4,25,600	4,94,050	5,68,100	74,050	1,42,500	36	
Chotila	91,424	1,01,557	1,15,884	14,327	24,460	4	
Chuda	23,000	15,600	20,800	5,200	-2,200	4	
Damnagar	9,000	7,700	10,000	2,300	1,000	2	
Dhasa	4,55,100	4,24,000	4,69,745	45,745	14,645	29	
Dhoraji-Upleta	43,600	52,200	58,300	6,100	14,700	3	
Dhrangadhra-Halvad	2,02,700	2,45,400	2,74,800	29,400	72,100	9	
Gariyadhar	29,400	49,000	64,000	15,000	34,600	5	
Gondal	1,62,000	1,59,600	1,97,700	38,100	35,700	13	
Jamkandorna	18,700	18,500	21,000	2,500	2,300	2	
Jamnagar-Falla	3,16,333	3,14,800	3,93,250	78,450	76,917	26	
Jasdan	1,09,500	1,40,400	1,66,700	26,300	57,200	14	
Jetpur	33,000	40,000	50,000	10,000	17,000	2	
Kuvadava	29,700	26,800	31,700	4,900	2,000	2	
Lakhtar	22,800	17,045	19,045	2,000	-3,755	2	
Limbdi	43,800	40,700	48,100	7,400	4,300	4	
Mahuva	1,18,000	1,33,750	1,53,325	19,575	35,325	10	
Manavadar	1,99,810	2,20,450	2,74,750	54,300	74,940	31	
Morbi	1,23,150	1,42,000	1,51,250	9,250	28,100	9	
Palitana	22,600	22,500	26,000	3,500	3,400	3	
Porbandar	7,500	3,500	5,000	1,500	-2,500	1	
Rajula	41,200	39,500	44,100	4,600	2,900	3	
Savarkundala	21,000	30,300	35,300	5,000	14,300	2	
Shapar	1,12,400	1,30,000	1,53,200	23,200	40,800	8	
Surendranagar	1,50,500	1,41,000	1,78,000	37,000	27,500	4	
Talaja	1,61,600	1,66,550	1,85,050	18,500	23,450	16	
Tankara-Neknam	3,33,500	3,70,400	4,10,700	40,300	77,200	24	
Targhadi	1,16,300	1,00,800	1,25,300	24,500	9,000	10	
Tramba-Sardhar	30,500	32,000	38,000	6,000	7,500	1	
Una	61,400	58,600	64,300	5,700	2,900	5	
Wankaner	2,21,900	2,27,900	2,53,500	25,600	31,600	9	
TOTAL	42,04,448	44,83,063	52,09,707	7,26,644	10,05,259	335	



MONTHLY PRESSING REPORT Mar-2021

North Gujarat								
Station	Mar-20	Feb-21	Mar-21	MoM Change	YoY Change	Fact. In Operation		
Visnagar	1,41,900	1,07,200	1,27,050	19,850	-14,850	8		
Vijapur-Mansa	3,50,371	3,65,027	3,90,852	25,825	40,481	15		
Harij	1,79,900	1,55,071	1,80,116	25,045	216	17		
Radhanpur	38,100	51,300	53,800	2,500	15,700	3		
Idar-Sabarkantha	15,326	13,163	13,300	137	-2,026	1		
Idar-Raiya								
Himmatnagar	42,500	53,130	57,930	4,800	15,430	2		
Vadali-Sadatpura	6,100	20,700	20,700		14,600			
Khedbrahma								
Kapadwanj	42,000	33,000	33,000		-9,000			
Viramgam	40,519	39,200	62,400	23,200	21,881	11		
Kadi	12,93,305	13,96,856	15,40,586	1,43,730	2,47,281	55		
Mandal-Bahucharaji	10,500	12,200	27,000	14,800	16,500	3		
Bavla	21,000	14,000	15,000	1,000	-6,000	1		
Dholka	32,452	18,950	19,650	700	-12,802	2		
Dhandhuka	44,100	50,480	58,145	7,665	14,045	9		
Talod	12,900	7,500	8,300	800	-4,600	1		
TOTAL	22,70,973	23,37,777	26,07,829	2,70,052	3,36,856	128		



Jaydeep Cotton Fibres Pvt. Ltd.

Creating quality is our business...



Main Line								
Station	Mar-20	Feb-21	Mar-21	MoM Change	YoY Change	Fact. In Operation		
Karjan	76,654	50,244	53,744	3,500	-22,910	1		
Dabhoi	10,350	6,100	8,000	1,900	-2,350	1		
Golagamdi	8,375	6,000	6,000		-2,375			
Handod	63,050	51,700	52,700	1,000	-10,350	3		
Bodeli	1,19,050	1,09,550	1,17,750	8,200	-1,300	6		
Kosindra	31,750	27,400	28,600	1,200	-3,150	1		
Pavijetpur	26,350	29,700	30,200	500	3,850	2		
Kaledia	1,16,600	1,06,420	1,14,566	8,146	-2,034	5		
Palej	15,925	15,400	15,700	300	-225	1		
Bharuch	3,000	4,000	4,000		1,000			
Mandala	13,400	14,293	16,300	2,007	2,900	1		
Nizar	23,750	17,723	17,723		-6,027			
Hansot	5,000	1,300	1,300		-3,700			
Badalpur	20,200	14,500	14,500		-5,700			
Sinor	5,500	700	1,000	300	-4,500	1		
Olpad	1,075	620	620		-455			
Valiya	13,075	9,300	9,300		-3,775			
Samlaya		5,500	5,500		5,500			
TOTAL	5,53,104	4,70,450	4,97,503	27,053	-55,601	22		

Kutch								
Station	Mar-20	Feb-21	Mar-21	MoM Change	YoY Change	Fact. In Operation		
Abdasa	11,700	13,500	16,000	2,500	4,300	1		
Anjar	1,51,875	1,32,010	1,53,305	21,295	1,430	6		
Bhuj	26,160	7,700	8,500	800	-17,660	1		
Mandvi	34,700	32,900	37,700	4,800	3,000	2		
Nakhatrana								
Rapar	9,800	5,180	6,880	1,700	-2,920	1		
TOTAL	2,34,235	1,91,290	2,22,385	31,095	-11,850	11		





### MONTHLY PRESSING REPORT Nov-2020

Again Team Gujcot thanks our direct and indirect helpers.

We are thankful to We are thankful to

Shri Manishbhai - Anjar Shri Jatinbhai - Vijapur

Shri Mukeshbhai Purohit Shri Sujalbhai

Nileshbhai - Manager SGA Shri Pravinbhai

Premjibhai - Manavadar Shri Jagdishbhai Soni

Kalpeshbhai - Manager Shri Chetanbhai Shree Gita Group - Morbi

Gujcot Trade Association Shri Kishorbhai - Talaja

Shri Jayntibhai -Botad

Once again thanks to whole Gujarat Cotton value chain for their co-operation.

For, Gujcot Trade Association For, Gujcot Trade Association

Akash Shah Ajay Shah

[President] [Secretary]

#### **Report Sponsors:**

Click on Sponsor's Logo to visit Sponsor's Website





